Megger.

InsuLogix[®] G2 Acetylene, Hydrogen, and Moisture Monitor



- Laser technology detects down to 0.5 ppm acetylene in oil
- Provides actionable information for oil-filled transformers
- Easy to install proven installation in 1.5 hours
- Long life, low maintenance (10+ years)
- High performance acetylene measurement

DESCRIPTION

The InsuLogix[®] G2 provides early detection of faults in power transformers. The G2 measures the presence of two key gases, plus moisture, for early onset detection of internal faults.

Gases created during an internal fault are a key indicator used to flag the fault's severity and evolution in power transformers.

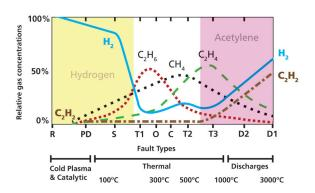
By detecting and measuring both hydrogen and acetylene, the InsuLogix[®] G2 is the only monitor that a transformer operator needs to efficiently and cost effectively monitor the health of the active part of power transformers.

WHY ACETYLENE AND HYDROGEN?

Hydrogen is an important gas used for early detection of majority of incipient faults. Hydrogen gas is generated during a low temperature fault (>150 °C). Monitoring the hydrogen rate of change in oil to detect the faults in their early stages is a strategy that many utilities have following for the last 30 years.

Acetylene is a gas generated in oil when high energy faults create temperatures exceeding 700 °C. When levels of acetylene exceeding 1 ppm concentration in oil are detected, operators begin planning action for the asset.

In most situations, the alarms generated by gas monitors (multigas or single gas) are validated by testing an oil sample in a laboratory before the transformer expert makes a decision.



The graph above shows the value of hydrogen (H_2) in detecting the early phases of a fault as well as the critical value of acetylene (C_2H_2) if and when the fault progresses to a level which requires immediate attention.

IEEE C57-104 2019: Figure 1 – Relative percentage of dissolved gas concentrations in mineral oil as a function of temperature and fault type [B86]*

* [B87] Duval, M., "Ongoing Activities at IEEE, IEC and CIGRE on DGA", Proceedings of the Transformer & Switchyard Users Group (TSUG) Meeting, St-Louis, Aug 5, 2013

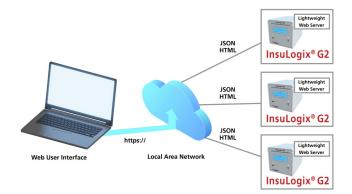


InsuLogix[®] G2 Acetylene, Hydrogen, and Moisture Monitor

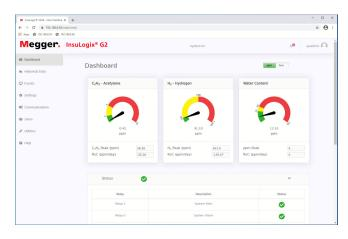
ADDITIONAL FEATURES

- Modbus, DNP3, and IEC 61850 communication protocols available
- RS485 and Ethernet ports
- 12 Configurable solid-state relays
- Web user interface for data visualization and administrative tasks
- Multiple G2 units can be accessed via a single web server session
- LED status indicator
- LCD display of key gases
- Fully compliant to industry guidelines for instrumentation operating in substation environment

Web user interface - communication architecture



User interface main dashboard

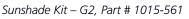


mm (inch) 229 (9.02) Image: Signal and Molecular Molecula

General Dimensions

DISCLAIMER: Illustrations, specifications, and average values are subject to change. Megger reserves the right to revise the datasheet at any time, without notification





InsuLogix[®] G2 Acetylene, Hydrogen, and Moisture Monitor

SPECIFICATIONS

SPECIFICATIONS		Input nowor cupply	AC input voltage range: 00 264 V/AC
Measuring range	C ₂ H ₂ : 0.5-500 ppm (dissolved-in-oil) H ₂ : 25-5000 ppm (dissolved-in-oil) H ₂ O: 0-95 % RH	Input power supply	AC input voltage range: 90 – 264 V AC (47 – 63 Hz); 1.4 A (3 A Max) DC input voltage range: 127 – 370 V DC 120 W
Accuracy	$\begin{array}{llllllllllllllllllllllllllllllllllll$	Rear panel RJ45	Internally fused at 3 A IP67 RJ45 female connector with bayonet style locking cap; 10/100Base-T
	** whichever is greater	Conduit glands	3/4 in. Liquidtight style
Low detection limit (LDL)	C ₂ H ₂ : 0.5 ppm (dissolved-in-oil) H ₂ : 25 ppm (dissolved-in-oil)		0.315 in. to 0.630 in. diameter cable capacity
Repeatability	C ₂ H ₂ : 14 %	ENVIRONMENTAL	
	H ₂ : 10 %	Operating temperature	-40 to +65 °C
Oil pressure rating	Full vacuum - 100 psi	Storage temperature	-40 to +85 °C
Alarm relays	12 programmable relays solid state (Form C)	Operating humidity	5 to 95 % RH non-condensing
Signal relays (1-8)	Rated load: 0.50 A at 125 V AC,	PHYSICAL	
	1 A at 24 V DC Max switching voltage: 125 V AC,	Storage humidity	5 to 95 % RH non-condensing
Power relays (9-12)	60 V DC Rated load: 10 A at 120 V AC,	Dimensions	227 mm x 229 mm x 333 mm (8.9 in. x 9.0 in. x 13.1 in.)
rower relays (5-12)	8 A at 30 VDC	Weight	13.5 kg (29.76 lb)
	Max switching voltage, 250 V AC,	Installation	1.5 in. NMPT connection from monitor
	125 V DC	Operating altitude	0 - 2000 m
Analog output	4 DC current outputs: 0/4-20 mA (optional)	Protection class	IP66 (NEMA 4X)
Communication protocols	Modbus, DNP3, IEC 61850	Pollution degree	4 – Electrical equipment for outdoor use
LED status indicator	Multicolor; Green-Red	Regulatory compliance	IEC 61010-2 081-2020
Display type	80 character LCD (4 x 20)		IEC 60529-2013 IP66 EN 61326-1:2013
Display size	146.00 mm x 62.50 mm (5.75 in. x 2.46 in.)		EN 61326-6 EMCS111203-FCC_IC
Backlight:	White LED		ESLU111203 - C22.2 No. 94.2-07 ESLU111203-IEC
Data recording and event logs	10 years at default (1 hour) recording frequency; minimum 2 years		both N2 blanketed and free breathing
User interface software	Residing in unit, web-server based	environments showed no significant difference in results Reported values are resultant from testing with hall values	
		Reported values are resultant from testing with ball valves	

ORDERING INFORMATION

Part number
1015-313
1015-318
2016-324
Included in unit
1015-317

Description	Part number
•	i al c indinider
Optional Accessories	
DNP3 protocol	1015-314
IEC 61850 protocol	1015-316
Analog output module	1015-315
Mounting hardware kit	
(Union + Nipple, 1.5 in)	1015-565
Sunshade kit - G2	1015-561
G2 Extended warranty/year (2 year included)	
(3 Additional years maximum available)	Y12-WARRANTY-G2
	Y24-WARRANTY-G2
	Y36-WARRANTY-G2

SALES OFFICE

Megger Valley Forge 400 Opportunity Way Phoenixville, PA, 19460, USA T. 1-610 676 8500 F. 1-610-676-8610

InsuLogixG2_DS_V01b www.megger.com ISO 9001 The word 'Megger' is a registered trademark

