## Micro-ohmmeter





- Fully automatic testing micro processor controlled
- Safe test DualGround™ and remote control
- Remote control from mobile app
- True DC ripple free current
- Lightweight suitcase withstands the impact of water, dust or sand
- Built in thermal printer
- PC interface connection

#### **DESCRIPTION**

The MJÖLNER™600 is designed to measure the resistance of circuit breaker contacts, bus-bar joints, contact elements in bus-bars and other high-current links. The product has been designed with safety, ease of use and versatility in mind.

The micro-ohmmeter conducts true DC ripple free current and can be used anywhere to measure a low resistance value with high accuracy. With MJÖLNER 600 it is possible to make measurements according to the DualGround™ method. This means that the test object will be grounded on both sides throughout the test giving a safer, faster and easier workflow.

Choose the MJÖLNER 600 with excessive power resources for demanding applications, superior measurement accuracy and when 300 Amp continuous is required.

The lightweight and rugged suitcase design makes MJÖLNER 600 an excellent choice when you need a portable solution in the field. When the case is closed, the product can withstand the impact of water, dust or sand – it even floats.

Optional accessories are a remote control and the PC software MJÖLNER Win with export functions for tables to Microsoft® Excel®

#### **APPLICATIONS**

MJÖLNER 600 test system is designed to serve a number of applications. The most common are contact resistance measurements of low-, medium- and high-voltage breakers and also at bus-bar joints, and other high current links.

The contact resistance measurements concerning breaker testing are particularly called for in the following standards: IEEE C37.09-1999 and IEC 62271-1 (2011).

If the contact resistance is too high this will lead to power loss and temperature rise, which often leads to serious trouble. To avoid such problems, it is necessary to check the resistance at regular intervals.

The following table demonstrates how important low resistance is at high currents:

Current	Contact resistance	Power loss
10 kA	1 mΩ	100 kW
10 kA	0.1 mΩ	10 kW
1 kA	1 mΩ	1 kW
1 kA	0.1 mΩ	100 W

At 10 kA a contact with the resistance 0.1 m $\Omega$  gives a power loss of 10 kW. This power loss in one single point will definitely confer a temperature rise, which may result in overheating and possibly premature failure.

## Micro-ohmmeter

# Megger.

### **FEATURES AND BENEFITS**

- 1. Grounding terminal
- 2. Connection for mains voltage
- 3. Switch for mains voltage
- TEMP. SENSOR
   This interface is for connection of a temperature probe for temperature compensating.
- INTERFACE For communication with PC and MJÖLNER Win.
- DATALOGGER
   Port to connect a USB stick for datalogging. Results can be viewed with Excel.
- REMOTE
   Remote control connector
   The remote controls current value, start /stop of measurement and print out function.
- 8. Printer
- 9. Keys to control the menu functions
- 10. Start/Stop key with status LED
- Adjustment keys to set the measuring current and all menu values
- 12. DC+ current output
- 13. Sensing terminals
- 14. DC- current output
- **15.** Shunt output
- 16. Clamp sense input



Suitcase shape

The unit comes close to the body thus making the unit easier to carry. Rugged plastic housing, in most cases no need for an additional heavy transport case.



Lead and accessory bag 2012-180



## **Micro-ohmmeter**

# Megger.

### **APPLICATION EXAMPLES**

### **Circuit Breaker testing**

- Test of circuit breaker contacts
- Test of the connections to the breaker

### **Testing of Bus-bar**

- Test of Bus-bar joints
- Test of connections

#### **Transformer testing**

- Winding resistance not on all type of transformers.
   (In many transformers there is a need for higher voltage than 5 V)
- Internal/external connections

## Everywhere you need to test a low resistance/ high current connection

- Switches
- Disconnecting devices
- Safety ground connections
- Welding points
- Fuses
- Cables

## **BOTH SIDES GROUNDED**

Many utilities require safety grounds remain in place during station outages, therefore, the MJÖLNER 600 was designed with this field safety constraint in mind.


Minimum time shall be spent in the substation and focus shall be on the test rather than the equipment.

The DualGround  $\mbox{\scriptsize TM}$  testing method is available for all tests on all circuit breakers.

The following table indicates other test methods and Megger instruments that can use the DualGround testing:

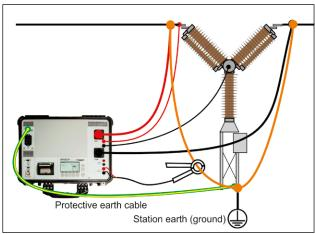
Motion TM1700/1800  Dynamic Resist- TM1700/1800 with SDRM202
Dvnamic Resist- TM1700/1800 with SDRM202
- <b>,</b>
ance Measure- ment (DRM)

Equipment and methods that supports DualGround™ testing are associated with the DualGround symbol. This symbol certifies the use of groundbreaking technology and methods that enables a safe, fast and easy workflow with both sides grounded throughout the test.



Using the remote control you can measure the voltage drop (voltage) across each contact element within every section of the bus-bar being tested.





You can make tests with both sides of the test object grounded, an additional safety feature.

## Micro-ohmmeter

# Megge

#### **SPECIFICATIONS**

Specifications are valid at nominal input voltage. Specifications are subject to change without notice.

**Environment** 

**Application field** The instrument is intended for use in high-voltage substations and industrial

environments.

**Temperature** 

-20°C to +50°C (-4°F to +122°F) Operating Storage & transport -40°C to +70c (-40°F to +158°F) Humidity 5% – 95% RH, non-condensing

**CE-marking** 

LVD 2014/35/EU **EMC** 2014/30/EU RoHS 2011/65/EU

General

Mains voltage 100-120/200-240 AC, 50/60 Hz Input current (max) 39 A at 100 V, 18 A at 230 V (3 sec) Protection Fuses (200 mAT and 400 mAT)

Thermal fuse, Software Shut off temperature: 70°C (158°F)

internal temperature

Encapsulation

opened lid IP40 closed lid IP63

Dimensions 486 x 392 x 192 mm (19" x15" x 7.5")

Weight 13.8 kg (30.4 lbs)

21kg (46.3lbs) incl. cables and soft case

Display

Available languages English, Deutsch, Français, Espagñol,

Svenska

**Printer** Thermal printer

Thermal paper roll Width 57 mm, diameter 32 mm

**Measurement section** 

Inaccuracy

Range  $0 - 999.9 \, m\Omega$ 

Resolution  $0.01 \,\mu\Omega$  below  $100 \,\mu\Omega$ 

0.1 μΩ below 1.0 mΩ  $1 \,\mu\Omega$ below  $10 \,m\Omega$ below 100  $m\Omega$ 10 μΩ below 1000 m $\Omega$ 100 μΩ Typ May

inaccuracy	тур.	IVIAX.
100 A, ta 25°C,	.0.20	.10
$R < 1 \text{ m}\Omega$	±0.2 μΩ	±1 μΩ
50-600 A, ta 10-40°C,		
R < 1 mΩ	±0.3 μΩ	±2 μΩ
50−600 A, ta 0−50°C,		
R < 1 mΩ	±0.7 μΩ	±3 μΩ
50-600 A, ta -20-50°C,		
$R < 1 \text{ m}\Omega$	±1.1 μΩ	±4 μΩ
600 A, ta 10-40°C,		
$1 \text{ m}\Omega < R < 8.4 \text{ m}\Omega$	±6 μΩ	±50 μΩ
50 A, ta 10-40°C,		
$10 \text{ m}\Omega < R < 100 \text{ m}\Omega$	±80 μΩ	±500 μΩ
5 A, ta 10–40°C,	±1 mΩ	±10 mΩ
$100 \text{ m}\Omega < R < 500 \text{ m}\Omega$		

5 A, ta 10-40°C, 500 mΩ < R < 1000 mΩ	±2 mΩ	±20 mΩ
--	-------	--------

**Current shunt** 600 A, 60 mV

0-2 mV, 0-20 mV, 0-200 mV, 0-5 V Sense ranges

**Outputs** 

DC+ / COM

5 – 600 A DC (steps of 1 A) Range

Max. output voltage 5.25 V at 600 A Max. ripple 80 mVpp, 28.3 mVrms at 0 - 50°C (+32°F to +122°F)

300 A (max) continuous

OUTPUT 100 µV/A

Load capacity<sup>1)</sup>

**Shunt output** From internal shunt 60 mV at 600 A

Inaccuracy ±1%

Inputs

Max. 20 V between terminals and to **SENSE** 

protective earth(ground)

Max. 20 V between terminals and to **INPUT** 

protective earth(ground) DC current clamp Input sensitivity Adjustable 0.1 - 20 mV/A

Input impedance >1 MΩ 1) At 25°C (77°F) ambient temperature

Current will start to derate if the inside temperature reaches 50 °C"

## Micro-ohmmeter

## Megger.

## **OPTIONAL ACCESSORIES**

#### Remote control



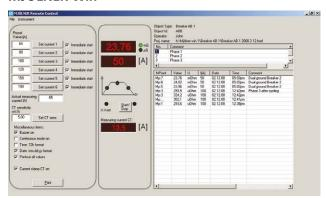
Many times, you place the test equipment on the ground while the cables are connected high up on a circuit breaker. In these situations, it can save a lot of time using a remote control during the test. The remote control has most of the functionality in the MJÖLNER 600 such as starting and stopping, setting the test current and read out the test values.

#### **Temperature probe**



The temperature probe is used for temperature compensation of conductors (copper and other metals).

#### **MJÖLNER Win**



The Windows program makes it easy to manage/save all test results in a simple way. All information, meta-data of the test object e.g. a circuit breaker and the test results are stored together and they can easily be transferred to Microsoft® Excel for further analysis.

#### **Extension cables**



5 m set, GA-03209 10 m set, GA-03210

#### **DualGround kit**



Dual Ground kit, XA-12990(max 200A), XA-12992(max 1000A) Max conductor size 50mm diameter(2"). Test cables 5m. Note: XA-12992 included in ordering art no. BB-59093

## **Calibration shunt and XLR Bluetooth dongle**



Calibration shunt, 600 A/60 mV (BB-90020)



XLR Bluetooth dongle (BD-90011)

## **INCLUDED ACCESSORIES**











ORDERING INFORMATION			
Item	Cat. No.		
MJÖLNER 600			
Incl. Cable set, current cables 2 x 5 m (16 ft), 35 mm² (GA-03555) Sensing cables 2 x 5m (KG-00520, KG-00522) Ground cable, 5 m (16 ft) 2.5 mm² (GA-00200) Cable bag (2012-180)	BB-59091		
Incl. Cable set, current cables 2 x 5 m (16 ft), 35 mm² (GA-03555) Sensing cables 2 x 5m (KG-00520, KG-00522) Ground cable, 5 m (16 ft) 2.5 mm² (GA-00200) Cable bag (2012-180) Dual Ground kit (XA-12992)	BB-59093		
Optional accessories			
MJÖLNER Win Including XLR Bluetooth dongle (BD-90011) MJÖLNER Win can be downloaded from: "www.megger.com", search for MJÖLNER 600	BD-8010X		
Remote control With connection cable, 5 m (16 ft)	BD-90010		
XLR Bluetooth dongle	BD-90011		
Temperature probe	BD-90012		
Thermal paper roll for printer	GC-00120		
Extension cable set 5 m  Current cables 2 x 5 m, 35 mm <sup>2</sup> and sensing cables 2 x 10 m	GA-03209		
Extension cable set 10 m			
Current cables 2 x 10 m, 35 mm <sup>2</sup> and sensing cables 2 x 15 m	GA-03210		
Calibration shunt 600 A/60 mV shunt	BB-90020		
<b>DualGround kit</b> DC Current clamp 200 A and test cables 2 x 5 m (16 ft)	XA-12992		
DC Current clamp 1000 A and test cables 2 x 5 m (16 ft)	XA-12990		

Postal address Megger Sweden AB Box 724 SE-182 17 Danderyd SWEDEN

ZI-BB01E Doc. BB0383ME 2022 Subject to change without notice Registered to ISO 9001 and 14001 Megger Sweden AB The word 'Megger' is a registered trademark

